# HARRY GWALA DISTRICT **AIDS COUNCIL** PRESENTATION Q3 2017\18 TO THE KZN PCA o7<sup>th</sup> March 2018

PRESENTED BY CLLR. M.E. NDOBE
MAYOR OF HARRY GWALA DISTRICT MUNICIPALITY





## Strategic Objective 1: Addressing Social & Structural Drivers of HIV & AIDS, STI & TB Prevention Care & Impact Orphans & Vulnerable Children

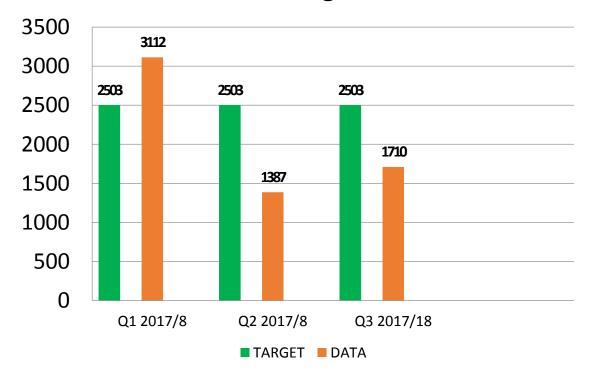
#### **DISCUSSIONS**

 Target less achieved as most social workers were on vacation leave resulting to less children identified at home community based care programmes.

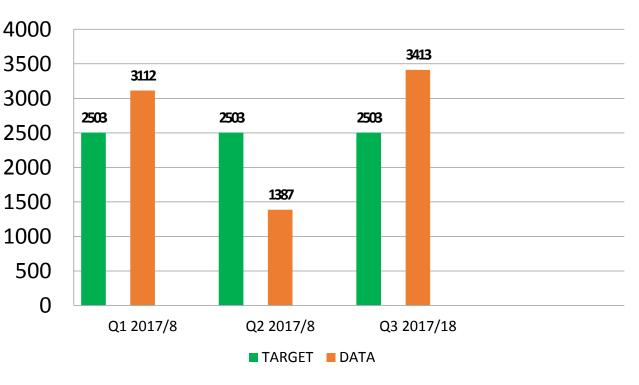
#### **RECOMMENDATIONS**

• To identify more in the last quarter through our field workers, CCGs, child and youth workers.

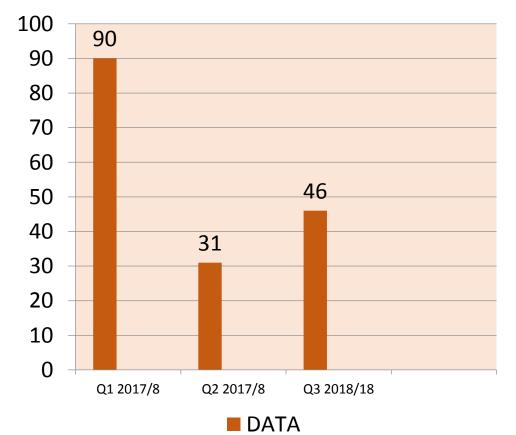
### **Number of Register OVC**



#### NUMBER OF OVC RECEIVING CARE SUPPORT



Strategic Objective 1: Addressing Social & Structural Drivers of HIV & AIDS, STI & TB Prevention Care & Impact



#### **DISCUSSIONS**

- Learner pregnancy have increased compared to previous reporting quarter.
- Some Local Municipalities still having a challenge to access information in this data element.

#### **RECOMMENDATIONS**

- Strengthen AYFS (adolescents and youth friendly services) in all facilities.
- Stakeholders to attend war-room meetings especially DOE for the WACs to eaccess number of pregnant learners.





## Strategic Objective 2: Prevention of new HIV, STIs and TB Infections PMTCT

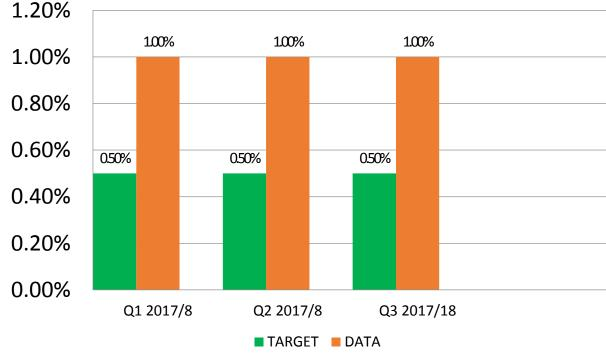
#### **DISCUSSIONS**

- PCR positivity rate at 1 % around 10 weeks ,contributing subdistricts Greater kokstad, UBuhlebezwe and Dr. NDZ.
- This is attributed by mix-feeding and poor adherence to treatment by unsuppressed breast feeding mothers.

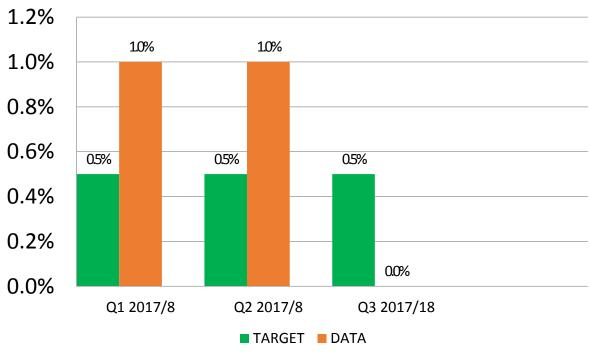
#### **RECOMMNDATIONS**

- Strengthen and monitor exclusive-breastfeeding
- Emphasize and monitor adherence to treatment by breastfeeding mothers
- · Community dialogues to address myths.

#### **Baby PCR tested positive around 10 weeks**



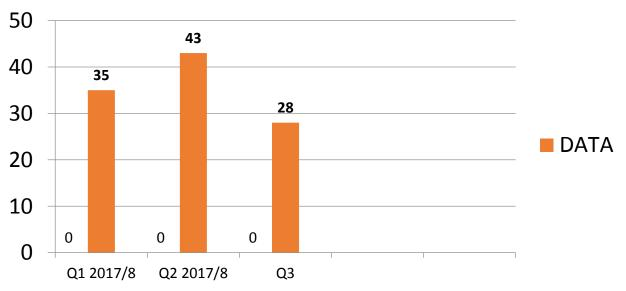
#### Baby HIV antibody test positive at 18months rate



logerner we beliver and Grow

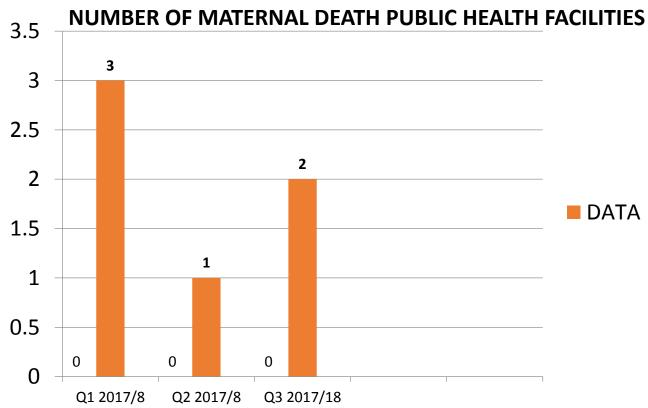
- There is a reduction in number of infant deaths this reporting quarter.
- Contributing factor are neonates 0- 28 days mainly due to inadequate facilities and lack of NICU (neonatal intensive care units) equipment.
- Number of maternal deaths =2, contributing facilities EGUM
   & Christ the king
- Causes: unaesthetic.
- Insufficient beds for waiting mothers which contributes to maternal deaths.

#### NUMBER OF INFANT DEATHS IN HEALTH FACILITIES



#### **RECOMMENDTIONS**

- Neonates early referral to facilities with Neonatal intensive care units where conditions deterioration is noted.
- Conduct perinatal meetings to scrutinize the causes of maternal deaths.



- Performance above target. WAD build-up events and partners' support attributed to the performance.
- Same target of people who know their status get tested in most facility with low positivity vield.
- HTS Policy not fully implemented at facilities to conduct community based testing due to limited resources.
- Number of HIV positive cases declined.
- Number of TB suspects tested smear positive=215
- Number of TB suspects initiated on treatment is 213 which accounts 99%, 0 died before initiation and 2 were loss to follow up still being traced for initiation.

- Focus more on HIV positive index tracing and contacts testing.

Train 30 more HCWs on Index contact tracing and testing by March 2018.

Conduct community outreach services at Greater Kokstad informal settlements with assistance of Broadreach by March.

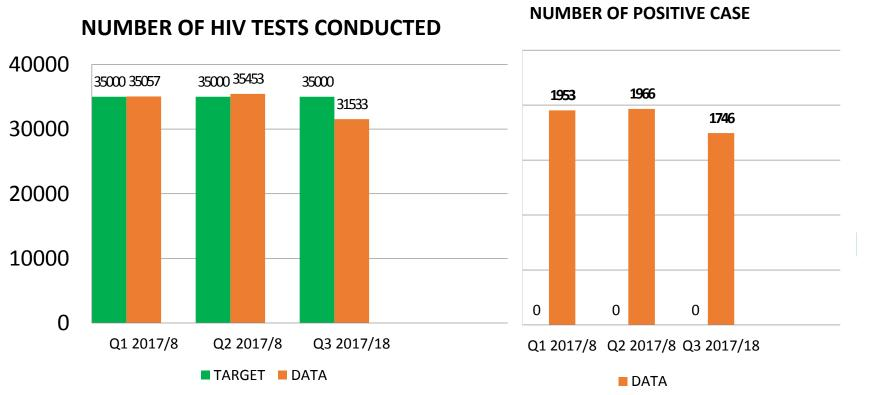
RECOMMENDATIONS

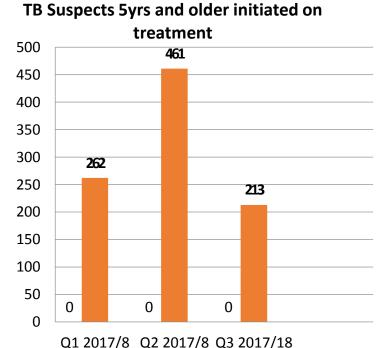
- Quality improvement plan to be developed and implemented. Monitor implementation plan
- Trouble shoot facilities with poor performance.
- To strengthen client tracking system for early initiation.
- Attend sub district nerve center meetings to establish poorly performing facilities and monitor

Strategic Objective 2: Prevention of new HIV, STIs and TB Infections HCT & TB Screening

Strategic Objective 2: Prevention of new HIV, STIs and TB Infections HCT & TB Screening

### Strategic Objective 2: Prevention of STI.s and TB Infections& TB Screening



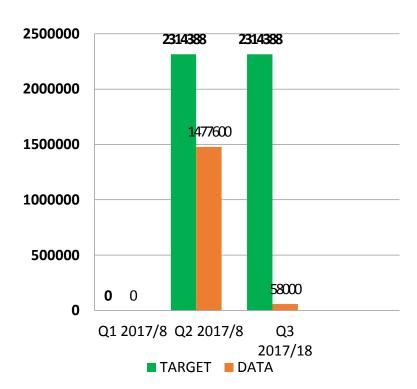


DATA

- There are challenges with recording and reporting of condoms.
- Condom distribution was done at various settings such as Communities/ outreach, clinics and other departments.
- The service provider reporting was not clear in terms of actual numbers and sites. Hast section had to call them to correct it . A temporal form with more details was given to them as an example. project manager for condom distributing company was called.
- There are issues with service provider that has been centrally contracted
- some condoms were distributed in large quantities to places with lower needs e.g. St Margaret specialized hospital. .

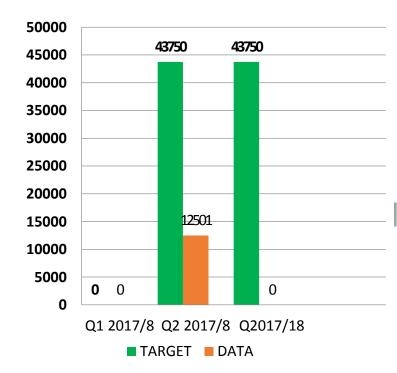
## Strategic Objective 2: Prevention of new HIV, STIs and TB Infections Condoms Distributions

#### NUMBER OF MALE CONDOMS DISTRIBUTED



## Strategic Objective 2: Prevention of new HIV, STIs and TB Infections Condoms Distributions

#### NUMBER OF FEMALE CONDOMS DISTRIBUTED



#### RECOMMENDATIONS

- HAST unit scheduled a meeting with service provider for end of February as the project leader of company that distribute condoms indicated that they are together with National are working on the new reporting format.
- Service provider was informed to collect and redistribute from specialized hospital. data management section to enter condoms distributed as HAST has worked on it.

Strategic Object 2: Prevention of new HIV, STIs and TB Infections Condoms Distributions

	Number of secondary distribution sites
Q1 2017/18 (Apr-June)	500
Q2 2017/18 (Jul Sept)	500
Q3 2017/18 (Oct-Dec)	500

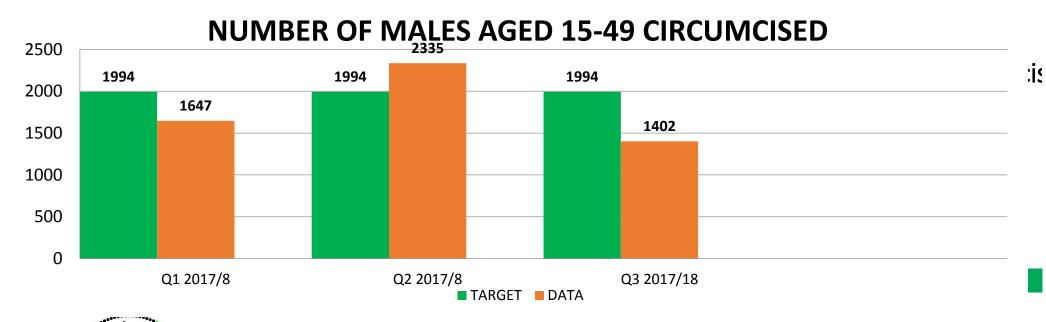
- Target not achieved inspite of the accelerated campaign to reach provincial 1 million target where the district had to do 5000 between the month of Oct and Dec 2017. Only 1402 MMC achieved.
- Challenges include High school exams thus the mobilization could not happen at schools.
- Data from partners and DHIS data still need verification and analysis because of its differences.

#### **RECOMMENDATIONS**

To continue with mobilization and put more effort in quarter 4.

Do data mop up, verification and analysis with partners.

Set meeting in end of February to revisit the strategies.





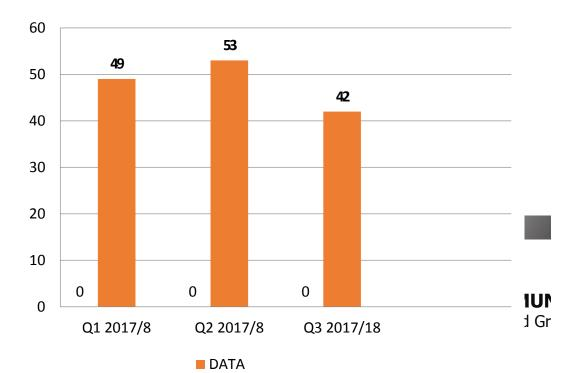
"Together We Deliver and Grow"



 Number of assault cases decreased in both adults and children under 12yrs

Strategic Objective 2: Prevention of new HIV, STIs and TB Infections Prevention of Exposure to transmission from occupational exposure, Sexual Violence

#### **NUMBER OF NEW SEXUAL ASSAULT CASES**

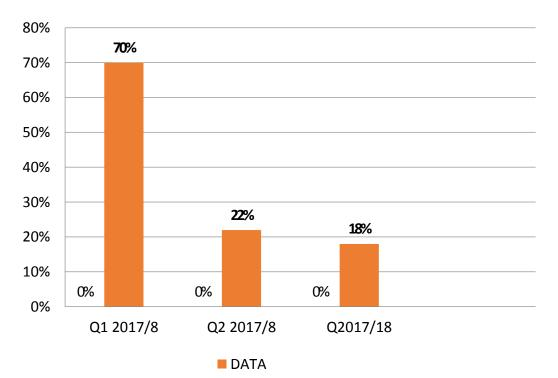


#### **RECOMMENDATIONS**

Increase access to legal support.

Strategic Objective 2: Prevention of new HIV, STIs and TB Infections Prevention of Exposure to transmission from occupational exposure, Sexual Violence

#### **CHILDREN UNDER 12 YEARS SEXUALLY ASSAULTED RATE**

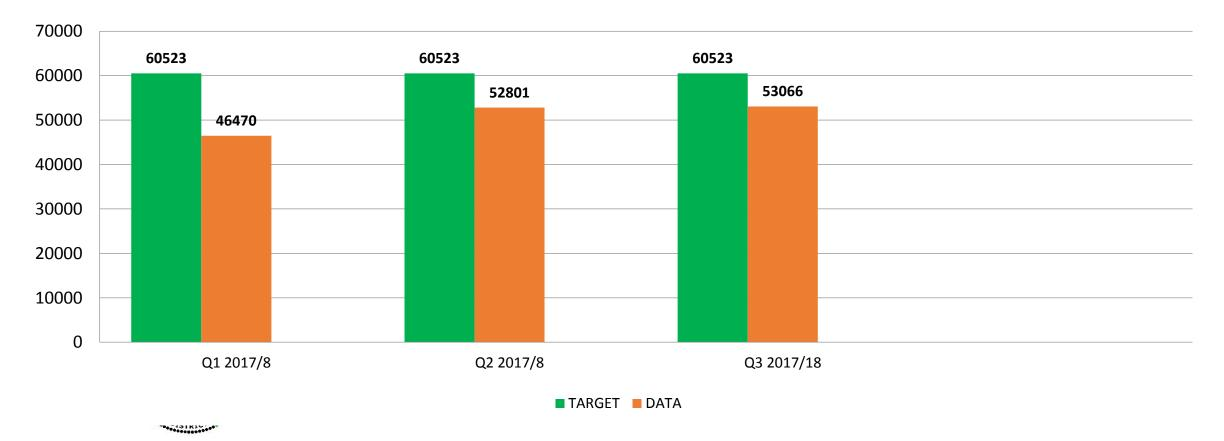


## Strategic Objective 2: Prevention of new HIV, STIs and TB Infections HCT & TB Screening RECOMMENDATIONS

- Target not achieved but an increase is noted compared to previous reporting.
- Missed capturing of some folders in the facility.
- Back capturing in high volume short staffed facilities.
- CCMDD client prescription period and return date recording in folders.

- Patient folder process flow development and implementation per facility from the consulting room to the Data capturer then filing room/cabinet
- Strengthen HTS (HIV Testing Services) will ensure that HIV positive cases are diagnosed and put on treatment timeously.
- Adherence guideline Patient folder process flow development and implementation per facility from the consulting room to the Data capturer then

#### TOTAL NUMBER OF PATIENTS ON ART



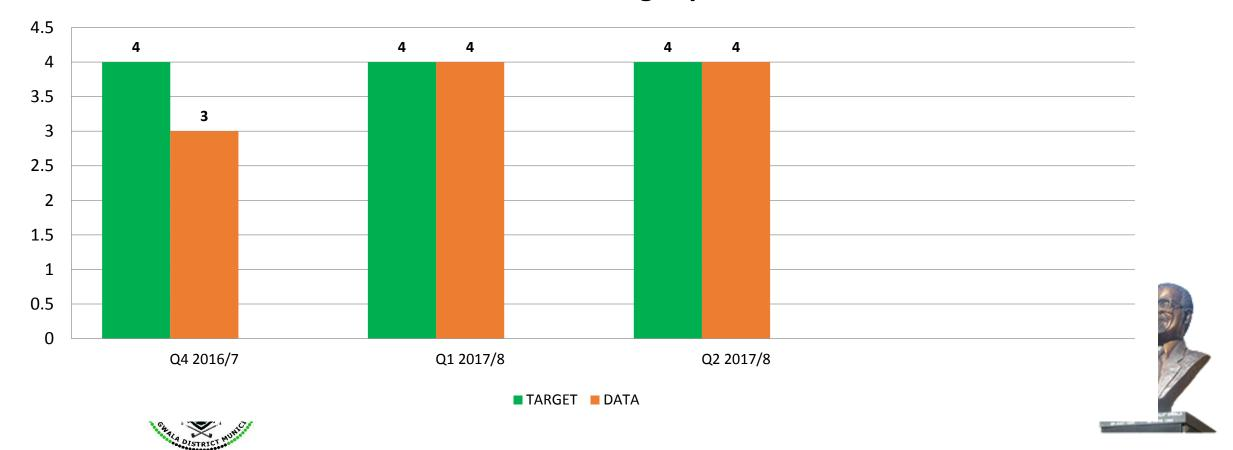
## Strategic Objective 5: Coordination, Monitoring & Evaluation.

#### **DISCUSSIONS**

#### RECOMMENDATIONS

- All Local AIDS Councils submitted reported this quarter though some of them submit late stating that they are being delayed by Facilities and departments..
- Strengthen nerve center meetings to consolidate report prior District Aids Council.

### Number of LACs submitting reports to DAC



## Strategic Objective 5: Coordination, Monitoring & Evaluation.

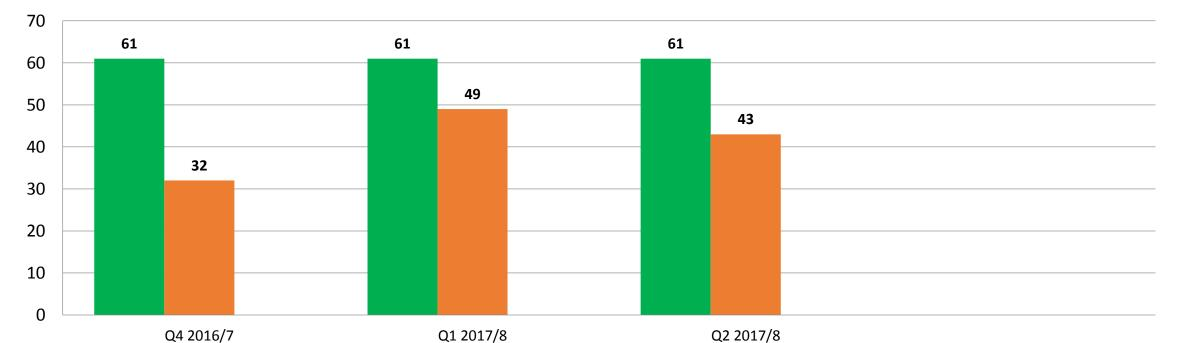
#### **Discussions**

 The Ward Aids Committee reports are still a challenge however the District Aids Council is working on it.

#### **RECOMMENDATIOS**

- The Office of the Premier HIV/AIDS Directorate will be conducting training for Ward Aids Committees as from March 2018.
- LACs has been requested to submit the list of names for WAC to be trained.

## Number of WACs submitting reports to LAC



## THANK YOU

New HIV and TB infections

**ZERO** 

New infections due to vertical transmission

**ZERO** 

Preventable HIV and TB deaths

**ZERO** 

**HIV** and **TB** discrimination



